

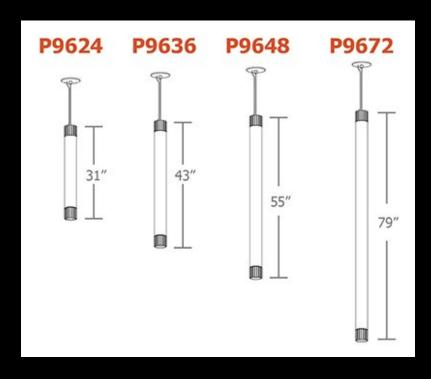


glo.stk.4™5-slider


your lighting rep has recommended the **glo.stk.4**TM cylinder pendant for your project Let's take a quick look:



sizes and lumens



- P9624 (31") / 940 3200 lm
- P9636 (43") / 1400 4500 lm
- P9648 (55") / 1900 6450 lm
- P9672 (79") / 3000 9100 lm






construction

mounts to 5"dia. steel canopy in matte white finish. single 6ft or 12ft stainless steel cable. adjustable gripper allows for exact desired mounting height

ribbed extruded aluminum end caps available in silver anodized, black anodized or 12 std powder coat paints



remote driver enclosure with constant current driver, field maintainable, universal input (120-277), 0-10v controllable to 1% dimming

optional: CDVR

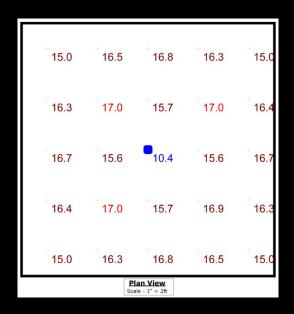


90 cri flexible planar LED lighting sheet wrapped around extruded aluminum core provides totally even luminance




performance

Statistics						
Description	Symbol	Avg	Max	Min	Max/Min	Avg/Min
i.rod.4	+	16.0 fc	17.0 fc	10.4 fc	1.6:1	1.5:1



- 10' x 10' x 10'H space
- 80/50/20 reflectances
- bottom of fixture at 8' aff
- FC readings at 2.5' aff
- layout conducted using
 90 cri P9672-HX 7500
 lumens output unit









www.impactltg.com

- spec sheet and color chart
- photometric files and BIM models
- built to order in Saint Louis, MO, USA
- 4-week lead time

